

ARCHITECTURAL SITE PLAN - 11,600 SQ. FT. BUILDING

ARCH SITE PLAN SPECIAL NOTES

- 1. THIS ARCHITECTURAL SITE PLAN IS <u>FOR</u>
 <u>REFERENCE ONLY</u>. REFER TO CIVIL PLANS FOR
 CONSTRUCTION AND PERMITTING
- 2. ARTIFICIAL TURF TO BE INSTALLED BY O2B KIDS/TENANT OVER TO BE DETERMINED AREAS OF THE PLAYGROUND. COORDINATE FINAL GRADE AT ARTIFICIAL TURF AREAS TO BE 5" BELOW TOP OF SIDEWALK.
- CONNECT ALL DOWNSPOUTS TO UNDERGROUND STORM WATER DRAINAGE.
- 4. SEPARATE PERMIT REQUIRED FOR DUMPSTER
- ENCLOSURE, FENCES AND SIGNAGE.

 5. SEE DOOR SCHEDULE & TYPES FOR GATES
- TYPES, SIZES, AND HARDWARE.
- 6. MAINTAIN 3'-0" MIN. CLEAR AT ALL EXTERIOR DOORS WHEN FULLY OPENED AT 90 DEGREES.

bwas desig pllc

ARCHITECTURE
PLANNING
INTERIORS
DESIGN-BUILD

STREET ADDRESS: 1201 6TH AVE W, SUITE 100 BRADENTON, FL 34205


MAILING ADDRESS: 1201 6TH AVE W, SUITE 100

BRADENTON, FL 34205

TEL: 662-415-2933

LIC# AA26003553

clean responsive invigorating



SHANNON BARRIER AR 98000

"TO THE BEST OF THE ARCHITECTS OR ENGINEERS KNOWLEDGE, THE PLANS AND SPECIFICATIONS COMPLY WITH THE APPLICABLE FIRE SAFETY STANDARDS AS DETERMINED BY LOCAL AUTHORITY IN ACCORDANCE WITH CHAPTER 553 AND 663 OF THE FLORIDA STATUTES"

consultant:

revisions:

CONCEPT COMPANIES, LLC



NEWBERRY & PARKER BLDG 2

NEWBERRY PARK - BLOCK ALACHUA COUNTY, FL

This drawing is the property of Bwas Design, PLLC. Any unauthorized reproduction or usage without the prior expressed written consent of Bwas Design, PLLC is prohibited.


ARCHITECTURE SITE PLAN

CONCEPTUAL DOCUMENTS

date: 02.26.2024 drawn by: SGE project no.: 230729

sheet no.:

 $\Lambda \cap \cap \cap$

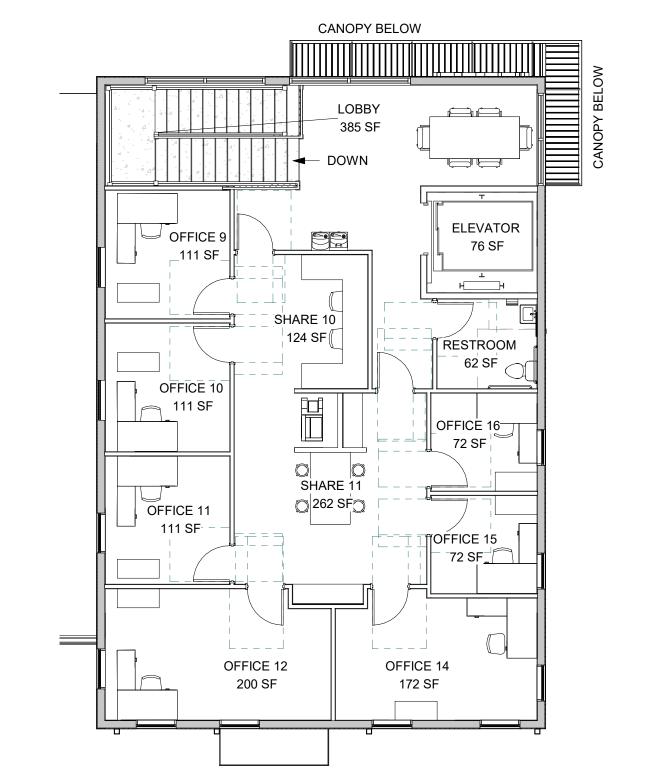


GENERAL NOTES

- ALL WORK SHALL BE ACCOMPLISHED IN ACCORDANCE WITH APPLICABLE LOCAL, STATE, AND FEDERAL REQUIREMENTS.
- 2. MINIMIZE ENVIRONMENTAL POLLUTION AND DAMAGE THAT MAY OCCUR AS THE RESULT OF CONSTRUCTION OPERATIONS. THE ENVIRONMENTAL RESOURCES WITHIN THE PROJECT BOUNDARIES AND THOSE AFFECTED OUTSID THE LIMITS OF PERMANENT WORK SHALL BE PROTECTED DURING THE ENTIRE DURATION OF THIS WORK. COMPLY WITH ALL APPLICABLE ENVIRONMENTAL FEDERAL, STATE, AND LOCAL LAWS, ORDINANCES, AND REGULATIONS.
- ALL DOORS SHALL BE INSTALLED 5" OFF ABUTTING WALL ON HINGE SIDE, UNLESS NOTED OTHERWISE. 4. PENETRATIONS IN FIRE-RATED ASSEMBLIES AND SHALL BE PROTECTED IN ACCORDANCE WITH SECTION 714 OF FBC-B. PROVIDE FIRE DAMPERS AT ALL DUCT PENETRATIONS OF FIRE RATED WALLS AND CEILINGS. FIRE SEAL AROUND ALL
- PENETRATIONS IN FIRE RATED WALLS AND CEILINGS PER CODE. 5. PROVIDE SMOKE DAMPERS/DETECTORS AT ALL DUCT PENETRATIONS OF SMOKE RATED PARTITIONS/BARRIERS.
- SEAL/GASKET AROUND ALL PENETRATIONS IN SMOKE RATED PARTITION/BARRIERS. 6. PROVIDE MANUFACTURER'S PREFABRICATED CORNERS AND T'S AT ALL LOCATIONS REQUIRING PREFABRICATED
- 7. SEAL ALL PENETRATIONS, EDGES, ETC. AT CONTINUOUS AIR BARRIER, TYPICAL. 8. ALL EXTERIOR WALLS ARE 2x6 WOOD STUDS UNLESS OTHERWISE NOTED - SEE STRUCT. & ARCHITECTURAL FLOOR &
- ENLARGED PLANS FOR REFERENCE. 9. UNLESS OTHERWISE NOTED, ALL DIMENSIONS ARE TO EDGE OF SLAB AND EDGE OF FRAMING.
- 10. D.S. IS DOWNSPOUT LOCATIONS. 11. PROVIDE BLOCKING FOR ROOF ACCESS LADDER LOCATED IN WARMING KITCHEN.

PARTITION TYPE NOTES

- TYPE X GYPSUM BOARD SHALL BE PROVIDED AT ALL PARTITIONS REQUIRING GWB, UNLESS NOTED OTHERWISE 2. GLASS MAT/PAPERLESS, MOISTURE AND MOLD RESISTANT GYPSUM BOARD SHALL BE TOILET ROOMS WITHOUT SHOWERS. AND WALLS WITH PLUMBING FIXTURES.
- CEMENTITIOUS BACKER BOARD SHALL BE PROVIDED AT WALLS WITH CERAMIC TILE AND/OR SHOWER ROOMS. REFER TO FLOOR PLANS FOR PARTITIONS IN PROJECT. NOT ALL PARTITION SUB-TYPES APPEARING IN EACH
- PARTITION MATRIX ARE NECESSARILY USED IN THE PROJECT.
- RATED PARTITIONS SHALL EXTEND TO STRUCTURAL DECK ABOVE. UNLESS NOTED OTHERWISE 6. PARTITION TYPES SHALL NOT INCLUDE APPLIED FINISHES. REFER TO ROOM FINISH PLAN AND INTERIOR ELEVATIONS
- FOR FINISHES OR MATERIALS APPLIED TO THE PARTITION ASSEMBLY.
- 7. MAINTAIN CONTINUITY OF HIGHER PRIORITY PARTITIONS (RATED PARTITIONS) THROUGH LOWER PRIORITY PARTITIONS (COLUMN ENCLOSURES AND NON-RATED PARTITIONS).
- 8. GYPSUM BOARD SHALL EXTEND A MINIMUM OF 6 INCHES ABOVE CEILING AT PARTITIONS NOT EXTENDING TO STRUCTURE ABOVE.
- 10. UL OR EQUIVALENT FIRE RESISTANCE RATED JOINT ASSEMBLIES SHALL BE PROVIDED AT HEAD, SILL, AND END JOINTS AT RATED PARTITIONS. UL OR EQUIVALENT FIRE RESISTANCE RATED THROUGH PENETRATION FIRESTOPPING SHALL
- BE PROVIDED AT RATED PARTITIONS. 11. ACOUSTICAL SEALANT (NON-HARDENING) SHALL BE PROVIDED AT HEAD, SILL, TERMINATIONS & PENETRATIONS AT
- PARTITIONS THAT INCLUDE SOUND ATTENUATION BATT INSULATION.
- 12. FRAMING OF FULL HEIGHT PARTITIONS TO STRUCTURE ABOVE SHALL NOT PROVIDE MORE THAN A MIN. OF A 1/2" DEFLECTION AT HEAD TRACK.
- 13. PARTITION TYPE DRAWINGS ARE SHOWN AS PLAN SECTIONS.
- 14. INSULATION PER UNDERWRITER'S LABORATORY SHALL BE FIRE RESISTANT DESIGN.
- 15. UNLESS NOTED OTHERWISE, ALL LIMITING PARTITION HEIGHTS ARE BASED ON A 5 psf INTERMITTENT AIR PRESSURE LOAD AND A DEFLECTION CRITERIA OF L/240.
- 16. WHERE DISSIMILAR PARTITIONS ABUT, FINISH FACES SHALL ALIGN AT EXPOSED SIDE FOR SMOOTH SURFACE. 17. THERMAL INSULATION SHALL BE PROVIDED AT PARTITIONS ABUTTING EXTERIOR WALLS. ACOUSTICAL INSULATION SHALL BE PROVIDED AT REMAINING PARTITIONS SCHEDULED TO RECEIVE INSULATION.
- 18. COMBUSTIBLE CONCEALED WALL SPACES SHALL HAVE FIREBLOCKING HORIZONTALLY @ 10' MAX SPACING A.F.F.



FEATURES PLAN SECOND FLOOR

GYPSUM ASSEMBLY NOTES

COATS OF JOINT COMPOUND OVER ALL FLAT JOINTS

- BRACE PARTITIONS NOT EXTENDING FULL HEIGHT OF STRUCTURE ABOVE AT 48" O.C. MINIMUM WITH SAME SIZE STUDS
- AND THICKNESS AS PARTITION FRAMING. PROVIDE GYPSUM BOARD CONTROL JOINTS WHERE INDICATED ON PLANS AND INTERIOR ELEVATIONS
- 3. $\,$ PROVIDE GYPSUM BOARD CONTROL JOINTS WHERE INDICATED ON PLANS AND INTERIOR $\,$ ELEVATIONS.
- 4. PROVIDE GYPSUM FINISH LEVEL IN COMPLIANCE WITH GA 214: A. LEVEL 1: AT ABOVE CEILING AND CONCEALED AREAS, EXCEPT WHERE HIGHER LEVEL OF FINISH IS REQUIRED FOR
- FREE OF EXCESS JOINT COMPOUND. OVER ALL JOINTS AND INTERIOR ANGLES, ADD A SEPARATE COAT OF JOINT COMPOUND OVER ALL JOINTS AND
- INTERIOR ANGLES. COVER FASTENER HEADS AND ACCESSORIES WITH TWO LAYERS OF JOINT COMPOUND. D. LEVEL 4: AT ALL AREAS UNLESS OTHERWISE NOTED LEAVE A THIN LAYER OF COMPOUND OVER ALL JOINTS, ADD TWO
- E. LEVEL 5: AS NOTED, ADD ONE SEPARATE COAT OF JOINT COMPOUND OVER INTERIOR ANGLES COVER FASTENER

ARCHITECTURE PLANNING INTERIORS **DESIGN-BUILD**

1201 6TH AVE W, SUITE 100 BRADENTON, FL 34205 MAILING ADDRESS:

STREET ADDRESS:

1201 6TH AVE W. SUITE 100 BRADENTON, FL 34205 TEL: 662-415-2933

LIC# AA26003553

clean responsive invigorating

SHANNON BARRIER AR 98000

TO THE BEST OF THE ARCHITECTS OR ENGINEERS KNOWLEDGE. THE PLANS AND SPECIFICATIONS COMPLY WITH THE APPLICABLE FIRE SAFETY STANDARDS AS DETERMINED BY LOCAL AUTHORITY IN ACCORDANCE WITH CHAPTER 553 AND 663 OF THE FLORIDA STATUTES"

consultant:

revisions:

CONCEPT COMPANIES, LLC



NEWBERRY & PARKER BLDG 2

NEWBERRY PARK - BLOCK ALACHUA COUNTY, FL

his drawing is the property of Bwas Design, PLLC. Any unauthorized reproduction or usage without the prior expressed written consent of

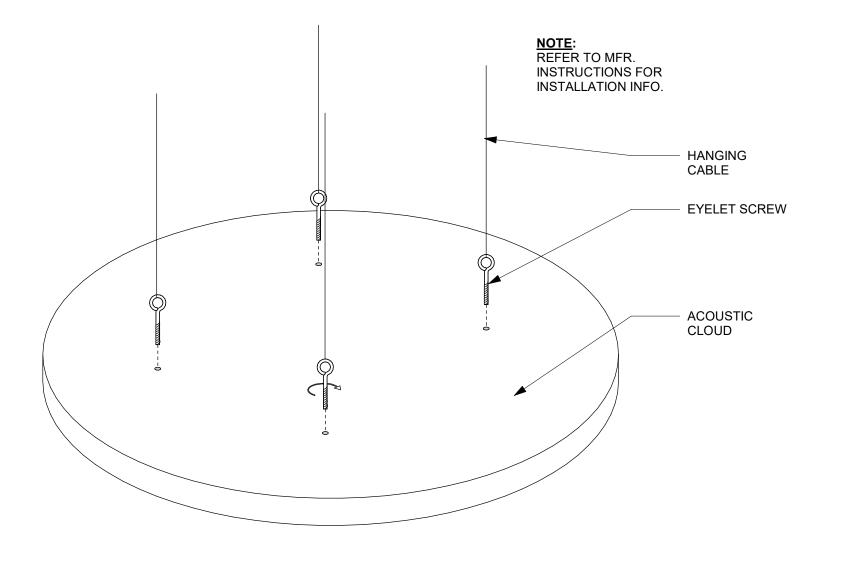
Bwas Design, PLLC is prohibited.

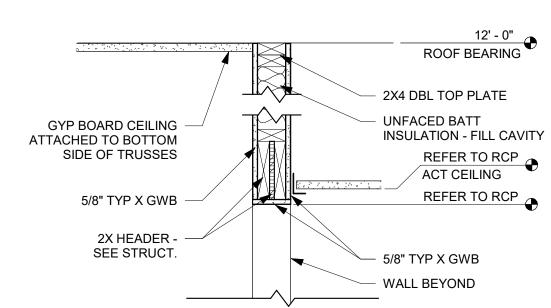
FIRST & SECOND FLOOR FEATURES PLAN

CONCEPTUAL DOCUMENTS

date: 02.26.2024 drawn by: AZK project no.: 230729

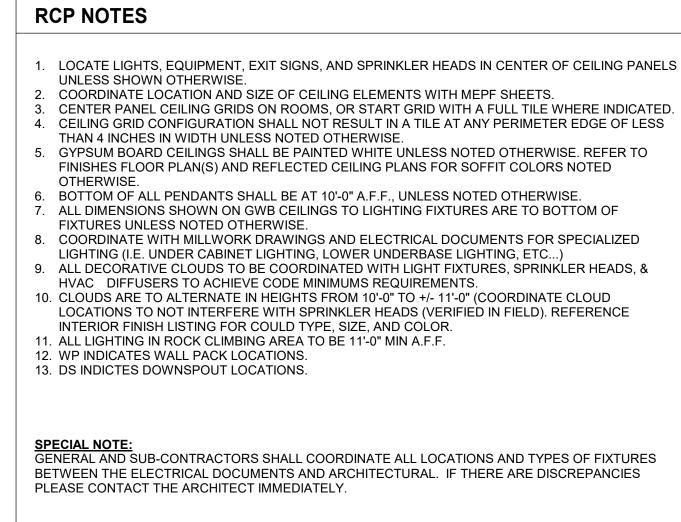
sheet no.:

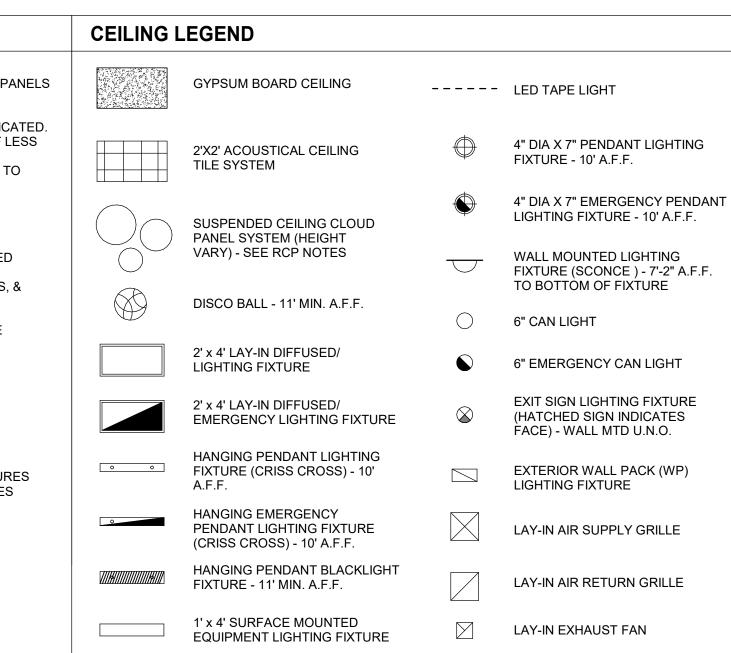




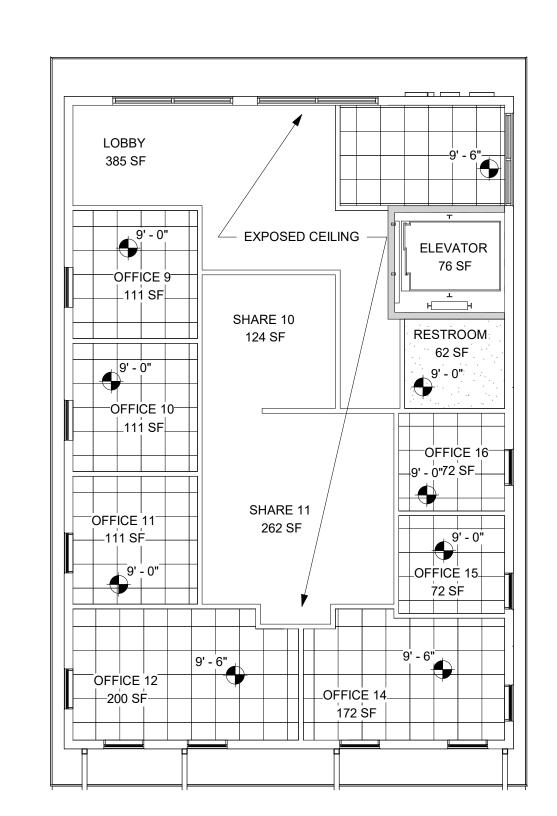
3 2' & 3' CEILING CLOUD







357 SF STORAGE 49 SF **ELEVATOR** 338 SF 9' - 6" 129 SF KITCHEN 76 SF CIRCULATION 1097 SF SERVER 9' - 0" R.R. 9' - 0" 51 SF 9' - 0" OFFICE 2 90 SF 33 SF COPY ROOM STORAGE 112 SF 43 SF OFFICE 3 OFFICE 6 SHARE 8 252 SF RECORDING STUDIO OFFICE CLASSROOM 3 **TRAINING** _OFFICE 7_ OFFICE 4 ADA TLT/ CENTER 112 SF SHOWER OFFICE **─**81 SF _____ OFFICE ---MAINT-



SECOND FLOOR

2 REFLECTED CEILING PLAN

1/8" = 1'-0"



ARCHITECTURE
PLANNING
INTERIORS
DESIGN-BUILD

STREET ADDRESS: 1201 6TH AVE W, SUITE 100 BRADENTON, FL 34205

MAILING ADDRESS: 1201 6TH AVE W, SUITE 100 BRADENTON, FL 34205

> TEL: 662-415-2933 LIC# AA26003553

clean responsive invigorating

eal:

OF FLOA

ON TO BARCHILLO

ON TO ARCHILLO

SHANNON BARRIER AR 98000

"TO THE BEST OF THE ARCHITECTS OR ENGINEERS KNOWLEDGE, THE PLANS AND SPECIFICATIONS COMPLY WITH THE APPLICABLE FIRE SAFETY STANDARDS AS DETERMINED BY LOCAL AUTHORITY IN ACCORDANCE WITH CHAPTER 553 AND 663 OF THE FLORIDA STATUTES"

consultant:

revisions:

CONCEPT COMPANIES, LLC



NEWBERRY & PARKER BLDG 2

NEWBERRY PARK - BLOCK ALACHUA COUNTY, FL

This drawing is the property of Bwas Design,
PLLC. Any unauthorized reproduction or usage
without the prior expressed written consent of

at title:

REFLECTED CEILING
PLAN

CONCEPTUAL DOCUMENTS

date: 02.26.2024 drawn by: SGE project no.: 230729 sheet no.:

A1.04



CLASSROOM 1







bwas design pllc

ARCHITECTURE PLANNING INTERIORS DESIGN-BUILD


STREET ADDRESS: 1201 6TH AVE W, SUITE 100 BRADENTON, FL 34205

MAILING ADDRESS: 1201 6TH AVE W, SUITE 100 BRADENTON, FL 34205

TEL: 662-415-2933

LIC# AA26003553

clean responsive invigorating



SHANNON BARRIER AR 98000

"TO THE BEST OF THE ARCHITECTS OR ENGINEERS KNOWLEDGE, THE PLANS AND SPECIFICATIONS COMPLY WITH THE APPLICABLE FIRE SAFETY STANDARDS AS DETERMINED BY LOCAL AUTHORITY IN ACCORDANCE WITH CHAPTER 553 AND 663 OF THE FLORIDA STATUTES"

consultant:

revisions:

CONCEPT COMPANIES, LLC



NEWBERRY & PARKER BLDG 2

NEWBERRY PARK - BLOCK 1 ALACHUA COUNTY, FL

This drawing is the property of Bwas Design, PLLC. Any unauthorized reproduction or usage without the prior expressed written consent of Bwas Design, PLLC is prohibited.

EXTERIOR RENDERINGS

CONCEPTUAL DOCUMENTS

date: 02.26.2024 drawn by: SGE project no.: 230729

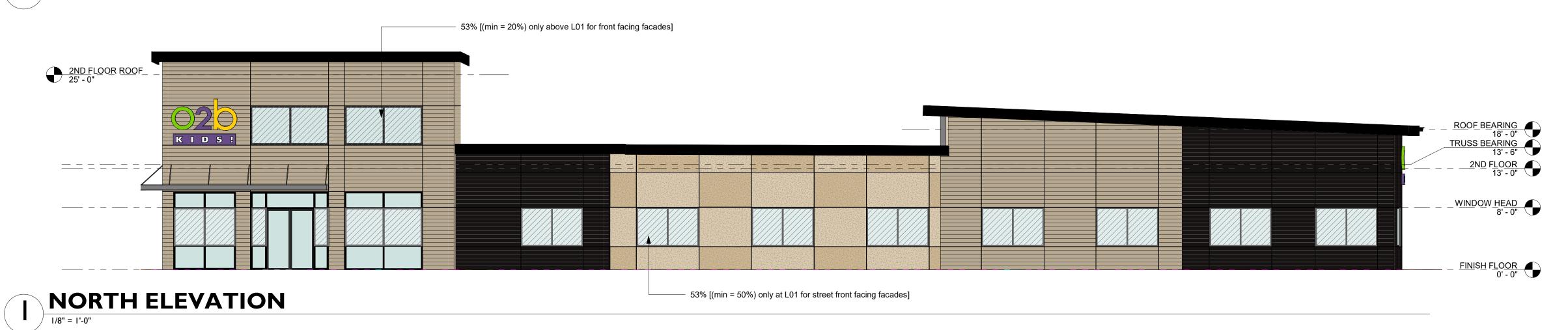
sheet no.:











bwas design pllc

ARCHITECTURE
PLANNING
INTERIORS
DESIGN-BUILD

STREET ADDRESS: 1201 6TH AVE W, SUITE 100 BRADENTON, FL 34205

MAILING ADDRESS: 1201 6TH AVE W, SUITE 100 BRADENTON, FL 34205

TEL: 662-415-2933

LIC# AA26003553

LIC II 7 V (20000000

clean responsive invigorating seal:

SHANNON BARRIER AR 98000

"TO THE BEST OF THE ARCHITECTS OR ENGINEERS KNOWLEDGE, THE PLANS AND SPECIFICATIONS COMPLY WITH THE APPLICABLE FIRE SAFETY STANDARDS AS DETERMINED BY LOCAL AUTHORITY IN ACCORDANCE WITH CHAPTER 553 AND 663 OF THE FLORIDA STATUTES"

consultant:

revisions:

CONCEPT COMPANIES, LLC



NEWBERRY & PARKER BLDG 2

NEWBERRY PARK - BLOCK ALACHUA COUNTY, FL

This drawing is the property of Bwas Design, PLLC. Any unauthorized reproduction or usage without the prior expressed written consent of Bwas Design, PLLC is prohibited.

neet title:

EXTERIOR ELEVATIONS

CONCEPTUAL DOCUMENTS

date: 02.26.2024

drawn by: SGE project no.: 230729 sheet no.:

A2 01